Loughborough University

Whitworth Building

LAST UPDATED December 2016

Purpose:

The purpose of a Generic Emergency Evacuation Plan (GEEP) is to enable visitors to the building with restricted mobility or those who may not be able to evacuate unaided to become familiar with the layout, evacuation procedures, available equipment and communication devices.

If you feel that this document does not provide you with sufficient information or that you require further assistance, please contact the Loughborough University Fire Officer on 01509 222182.

The building:

Whitworth building comprises of 11 floors. 10 floors are accessible by using the lifts. Emergency egress using these lifts is not possible during an evacuation. Several accessible fire exits are available at ground level.

Action required on hearing the fire alarm:

If able, you should leave the building immediately by the nearest fire exit (see attached floor plan) and report to the assigned assembly point for the building.

Other recommendations:

It is recommended that all visitors to the Whitworth building should familiarise themselves with the fire alarm signals and floor layout. Floor plans and evacuation equipment locations have been provided with this document.

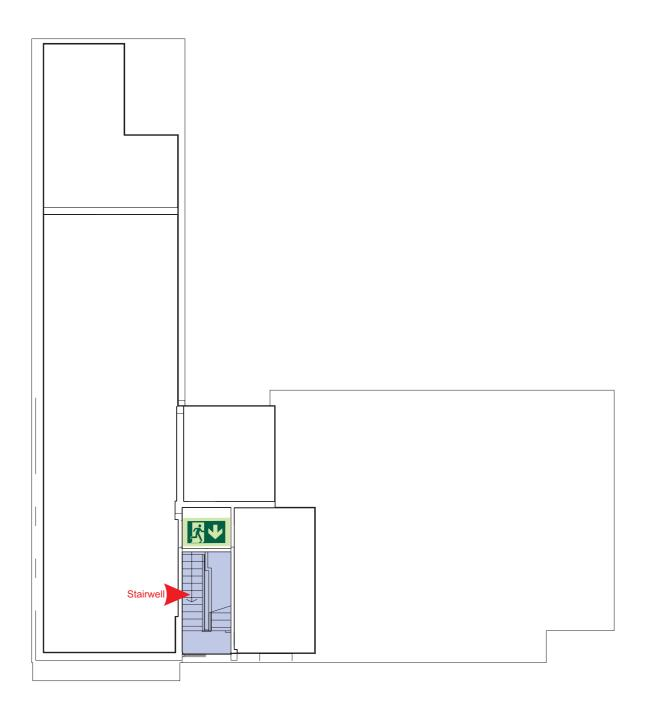
Equipment provided:

Accessible fire exits are available on the ground floor of the building.

Loughborough University

Whitworth Building

LAST UPDATED December 2016











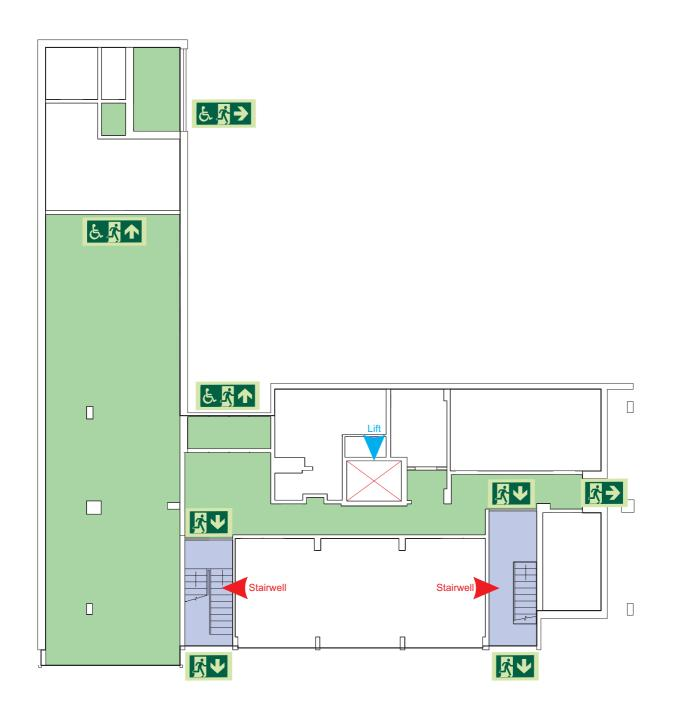




Loughborough University

Whitworth Building

LAST UPDATED December 2016











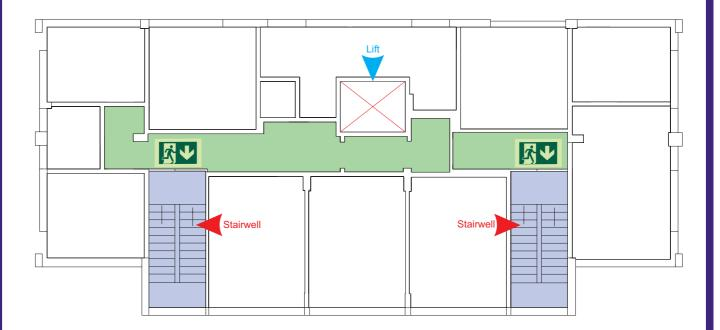




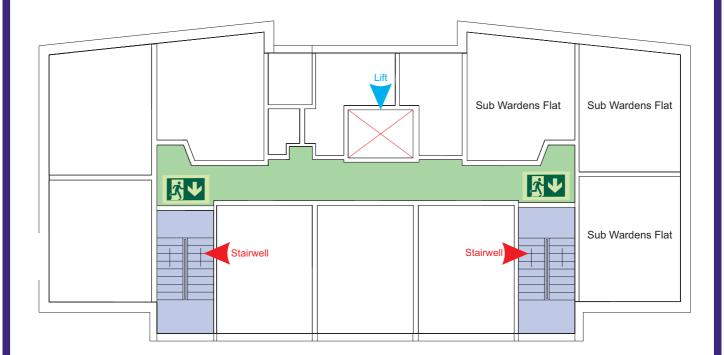
Lough boroughUniversity

Whitworth Building

LAST UPDATED December 2016



First



Second



Evacuation lift



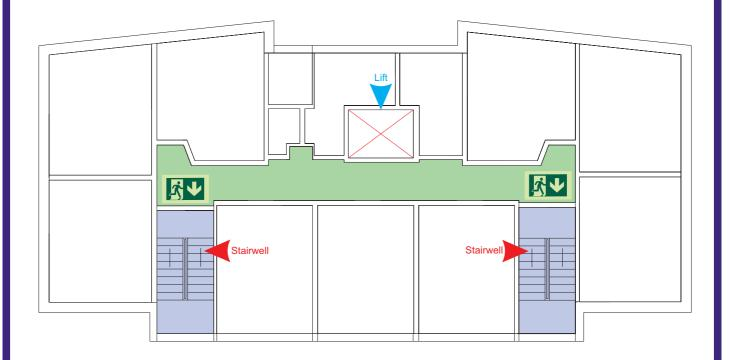
Evacuation coms



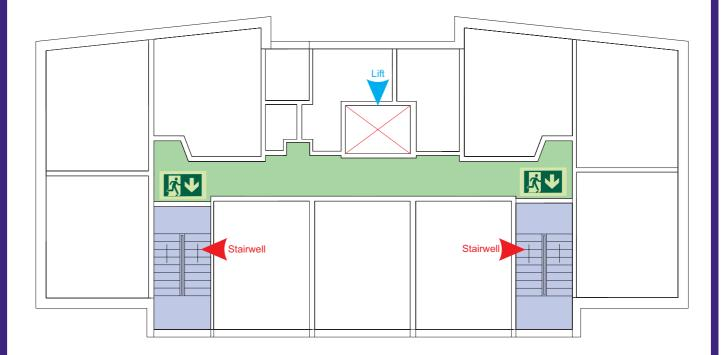
Loughborough University

Whitworth Building

LAST UPDATED December 2016



Third



Fourth



Evacuation lift



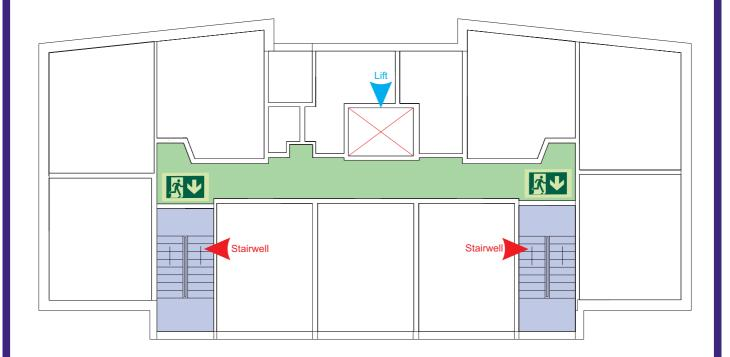




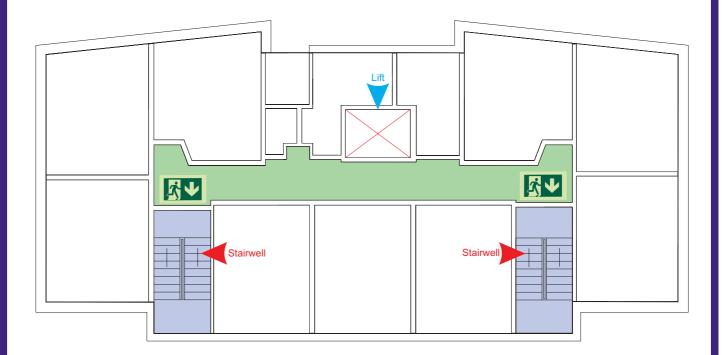
Lough boroughUniversity

Whitworth Building

LAST UPDATED December 2016



Fifth



Sixth



Evacuation lift



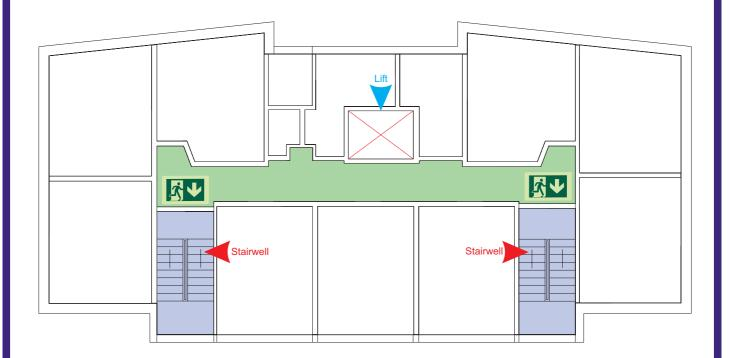




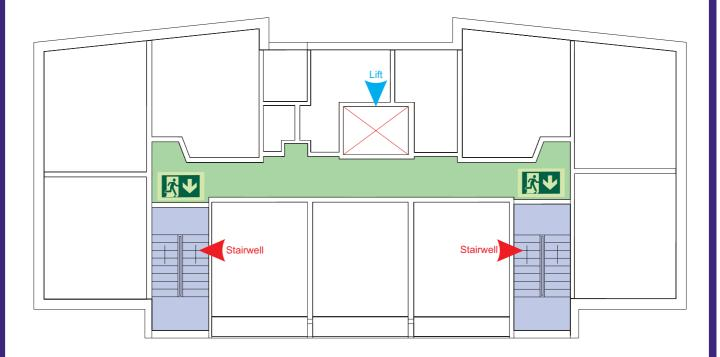
Loughborough University

Whitworth Building

LAST UPDATED December 2016



Seventh



Eighth



Evacuation lift



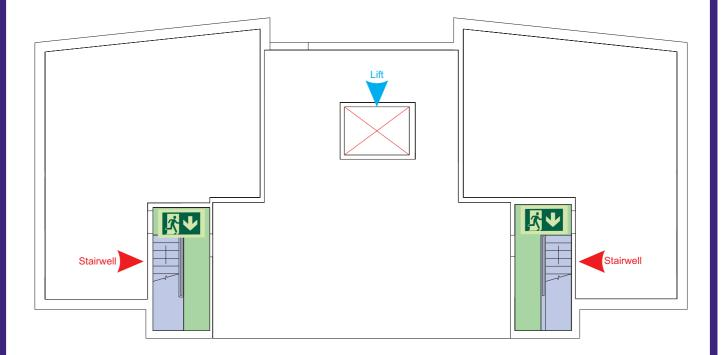




Lough boroughUniversity

Whitworth Building

LAST UPDATED December 2016



Plant Room











LOUGHBOROUGH UNIVERSITY FIRE INSTRUCTIONS

ANY PERSON DISCOVERING A FIRE



Sound the alarm. Operate the nearest fire alarm call point.



Telephone Security on the emergency number 0800 526966.



Do not attack fire with extinguisher unless trained to do so.



ON HEARING THE ALARM

Evacuate building and go to assembly point. Your assembly point is:-

Assembly Point 25



When alarm is given - do not panic, do Leave the building following the fire

emergency exit signs.



Do not re-enter the building unless told to do so by the Fire Marshall, Warden or

ASSEMBLY POINT 25 IS ALLOCATED TO THE BUILDINGS SHOWN IN YELLOW

Whitworth Building





Fire exit



Wheelchair accessible exit



Fire escape route



Assembly point



Safe refuge



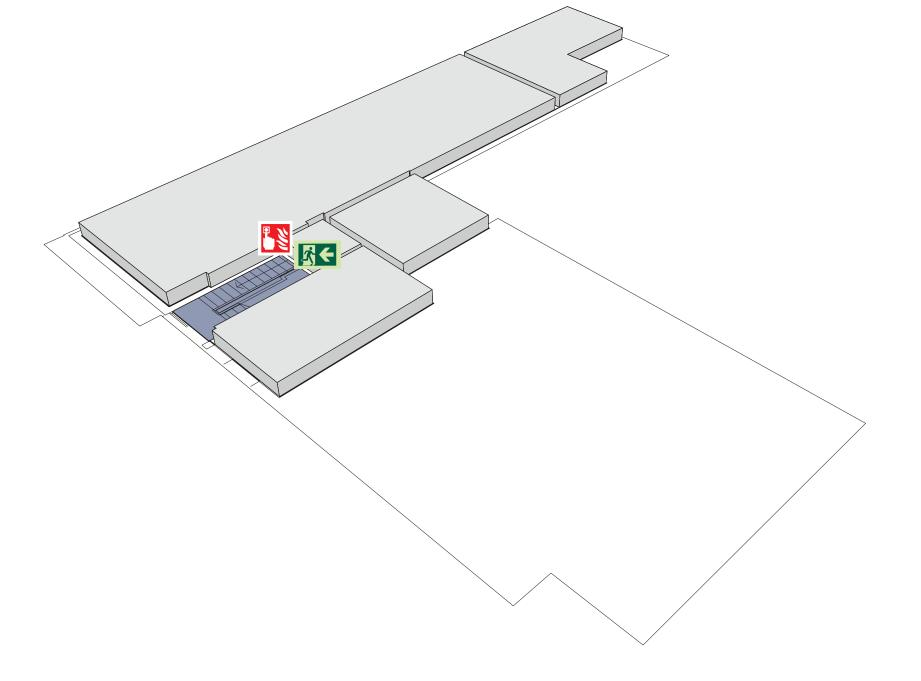
Evac lift



Evac coms







LOUGHBOROUGH UNIVERSITY FIRE INSTRUCTIONS

ANY PERSON DISCOVERING A FIRE



Sound the alarm.
Operate the nearest fire alarm call point.



Telephone Security on the emergency number 0800 526966.



Do not attack fire with extinguisher unless trained to do so.



ON HEARING THE ALARM

Evacuate building and go to assembly point.
Your assembly point is:-

Assembly Point 25



When alarm is given - do not panic, do not run.

Leave the building following the fire emergency exit signs.



Do not re-enter the building unless told to do so by the Fire Marshall, Warden or Fire Service

ASSEMBLY POINT 25 IS ALLOCATED TO THE BUILDINGS SHOWN IN YELLOW





Fire exit



Wheelchair accessible exit



Fire escape route



Assembly point



Safe refuge



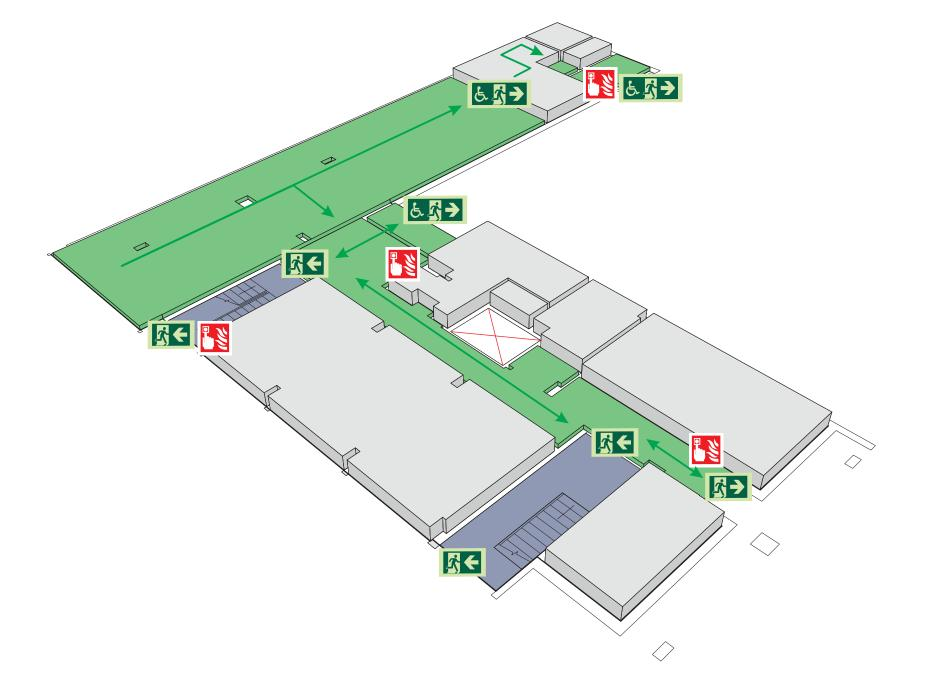
Evac lift



Evac coms



Whitworth Building Ground Floor



LOUGHBOROUGH UNIVERSITY FIRE INSTRUCTIONS

ANY PERSON DISCOVERING A FIRE



Sound the alarm.
Operate the nearest fire alarm call point.



Telephone Security on the emergency number 0800 526966.



Do not attack fire with extinguisher unless trained to do so.



ON HEARING THE ALARM

Evacuate building and go to assembly point.
Your assembly point is:-

Assembly Point 25



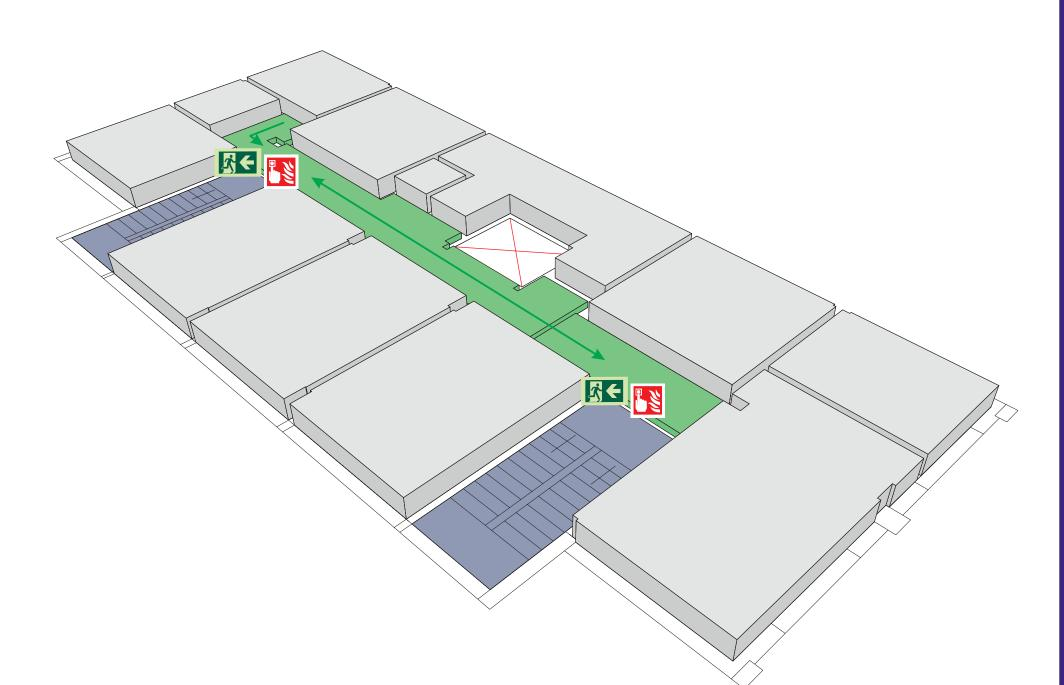
When alarm is given - do not panic, do not run.
Leave the building following the fire emergency exit signs.



Do not re-enter the building unless told to do so by the Fire Marshall, Warden or Fire Service.

ASSEMBLY POINT 25 IS ALLOCATED TO THE BUILDINGS SHOWN IN YELLOW

Whitworth Building First Floor









Fire exit



Wheelchair accessible exit



Fire escape route



Assembly point



Safe refuge



Evac lift



Evac coms



LOUGHBOROUGH UNIVERSITY FIRE INSTRUCTIONS

ANY PERSON DISCOVERING A FIRE



Sound the alarm. Operate the nearest fire alarm call point.



Telephone Security on the emergency number 0800 526966.



Do not attack fire with extinguisher unless trained to do so.



ON HEARING THE ALARM

Evacuate building and go to assembly point. Your assembly point is:-

Assembly Point 25



When alarm is given - do not panic, do Leave the building following the fire



Do not re-enter the building unless told to do so by the Fire Marshall, Warden or

ASSEMBLY POINT 25 IS ALLOCATED TO THE BUILDINGS SHOWN IN YELLOW

Whitworth Building





Fire exit



Wheelchair accessible exit



Fire escape route



Assembly point



Safe refuge



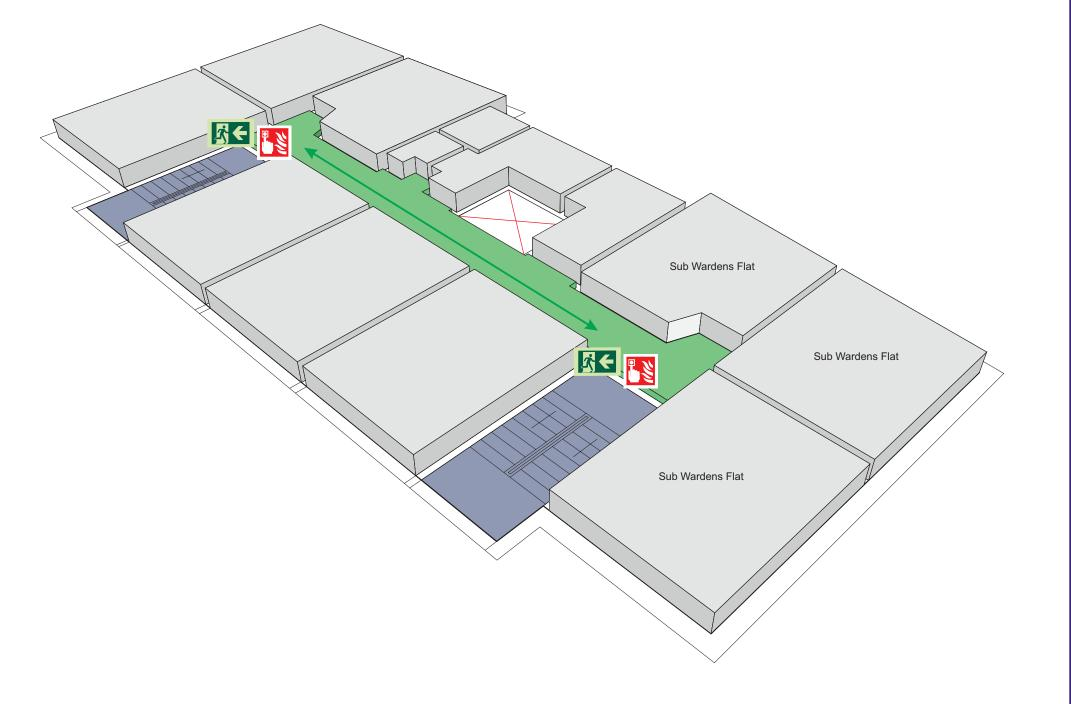
Evac lift



Evac coms



Second Floor



LOUGHBOROUGH UNIVERSITY FIRE INSTRUCTIONS

ANY PERSON DISCOVERING A FIRE



Sound the alarm. Operate the nearest fire alarm call point.



Telephone Security on the emergency number 0800 526966.



Do not attack fire with extinguisher unless trained to do so.



ON HEARING THE ALARM

Evacuate building and go to assembly point. Your assembly point is:-

Assembly Point 25



When alarm is given - do not panic, do

Leave the building following the fire emergency exit signs.



Do not re-enter the building unless told to do so by the Fire Marshall, Warden or

ASSEMBLY POINT 25 IS ALLOCATED TO THE BUILDINGS SHOWN IN YELLOW





Fire exit



Wheelchair accessible exit



Fire escape route



Assembly point



Safe refuge



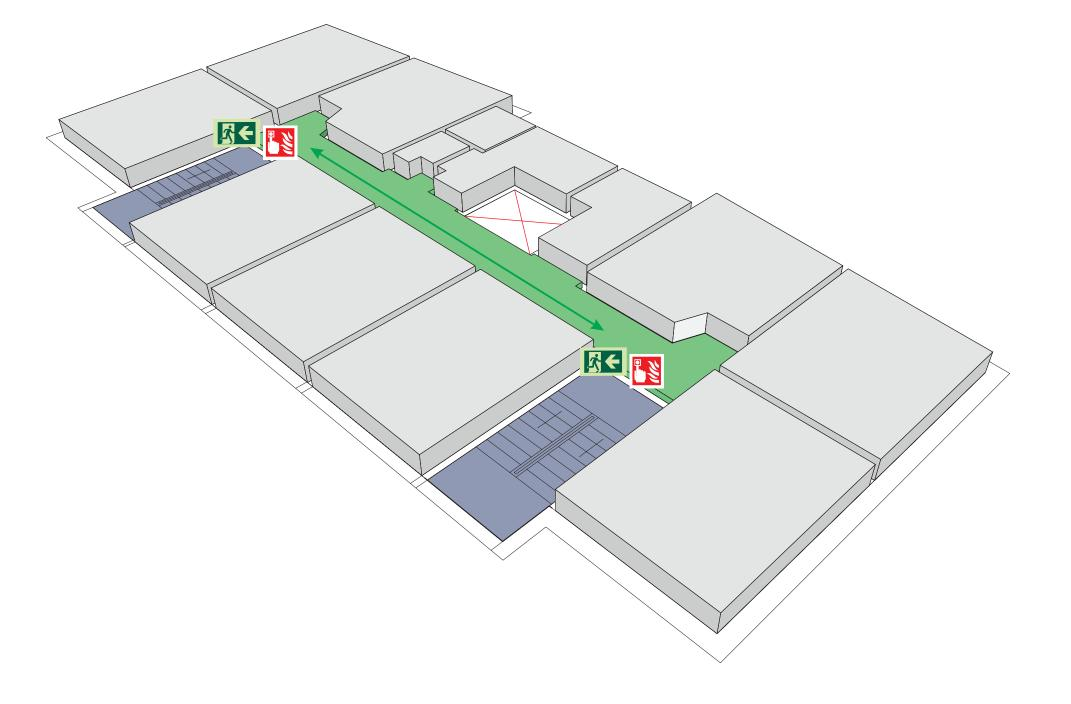
Evac lift



Evac coms







LOUGHBOROUGH UNIVERSITY FIRE INSTRUCTIONS

ANY PERSON DISCOVERING A FIRE



Sound the alarm.
Operate the nearest fire alarm call point.



Telephone Security on the emergency number 0800 526966.



Do not attack fire with extinguisher unless trained to do so.



ON HEARING THE ALARM

Evacuate building and go to assembly point.
Your assembly point is:-

Assembly Point 25



When alarm is given - do not panic, do not run.

Leave the building following the fire

Leave the building following the fire emergency exit signs.



Do not re-enter the building unless told to do so by the Fire Marshall, Warden or Fire Service

ASSEMBLY POINT 25 IS ALLOCATED TO THE BUILDINGS SHOWN IN YELLOW

Whitworth Building Fourth Floor





Fire exit



Wheelchair accessible exit



Fire escape route



Assembly point



Safe refuge

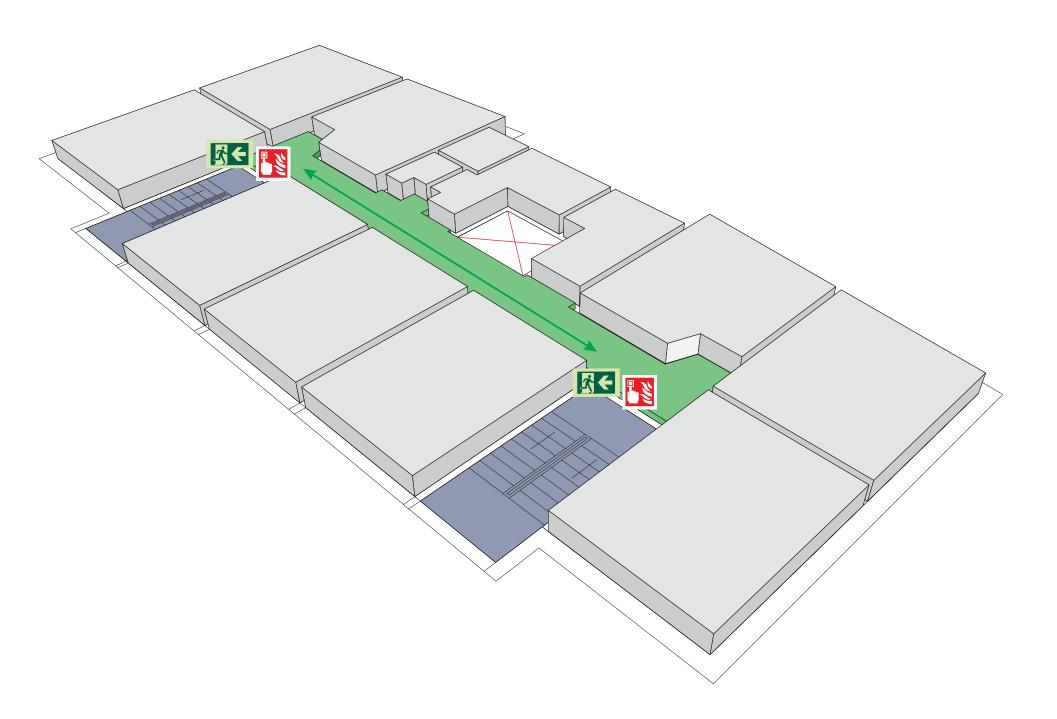


Evac lift



Evac coms





LOUGHBOROUGH UNIVERSITY FIRE INSTRUCTIONS

ANY PERSON DISCOVERING A FIRE



Sound the alarm.
Operate the nearest fire alarm call point.



Telephone Security on the emergency number 0800 526966.



Do not attack fire with extinguisher unless trained to do so.



ON HEARING THE ALARM

Evacuate building and go to assembly point.
Your assembly point is:-

Assembly Point 25



When alarm is given - do not panic, do not run.
Leave the building following the fire emergency exit signs.



Do not re-enter the building unless told to do so by the Fire Marshall, Warden or Fire Service.

ASSEMBLY POINT 25 IS ALLOCATED TO THE BUILDINGS SHOWN IN YELLOW





Fire exit



Wheelchair accessible exit



Fire escape route



Assembly point



Safe refuge



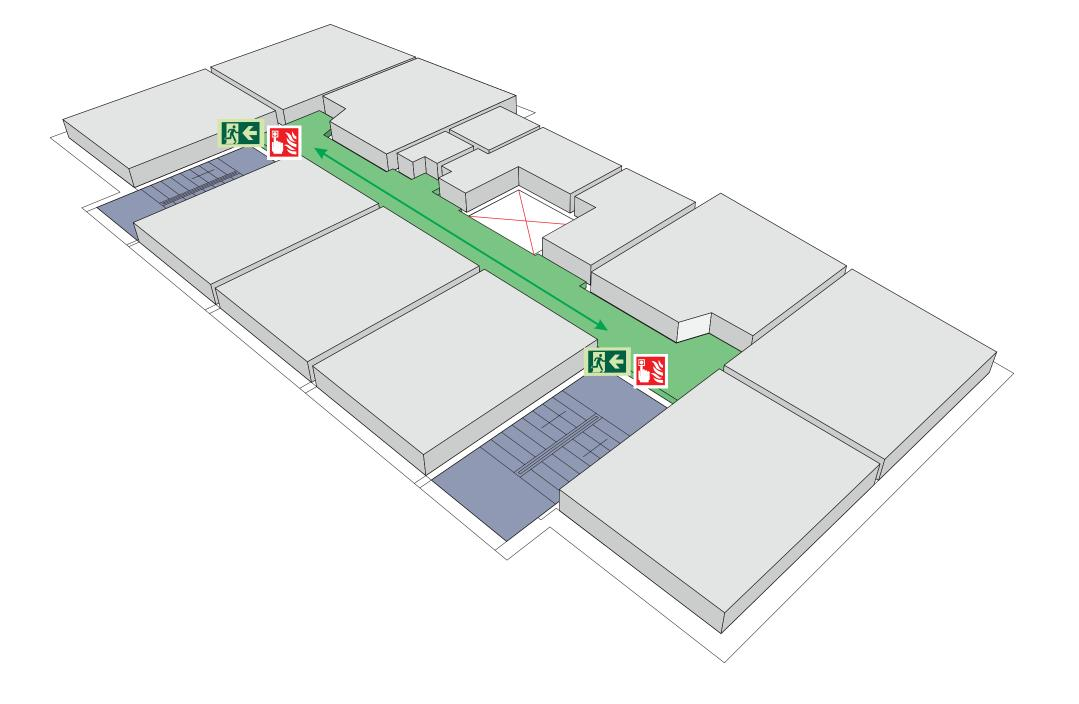
Evac lift



Evac coms







LOUGHBOROUGH UNIVERSITY FIRE INSTRUCTIONS

ANY PERSON DISCOVERING A FIRE



Sound the alarm.
Operate the nearest fire alarm call point.



Telephone Security on the emergency number 0800 526966.



Do not attack fire with extinguisher unless trained to do so.



ON HEARING THE ALARM

Evacuate building and go to assembly point.
Your assembly point is:-

Assembly Point 25



When alarm is given - do not panic, do not run.
Leave the building following the fire emergency exit signs.



Do not re-enter the building unless told to do so by the Fire Marshall, Warden or Fire Service.

ASSEMBLY POINT 25 IS ALLOCATED TO THE BUILDINGS SHOWN IN YELLOW

Whitworth Building Sixth Floor





Fire exit



Wheelchair accessible exit



Fire escape route



Assembly point



Safe refuge

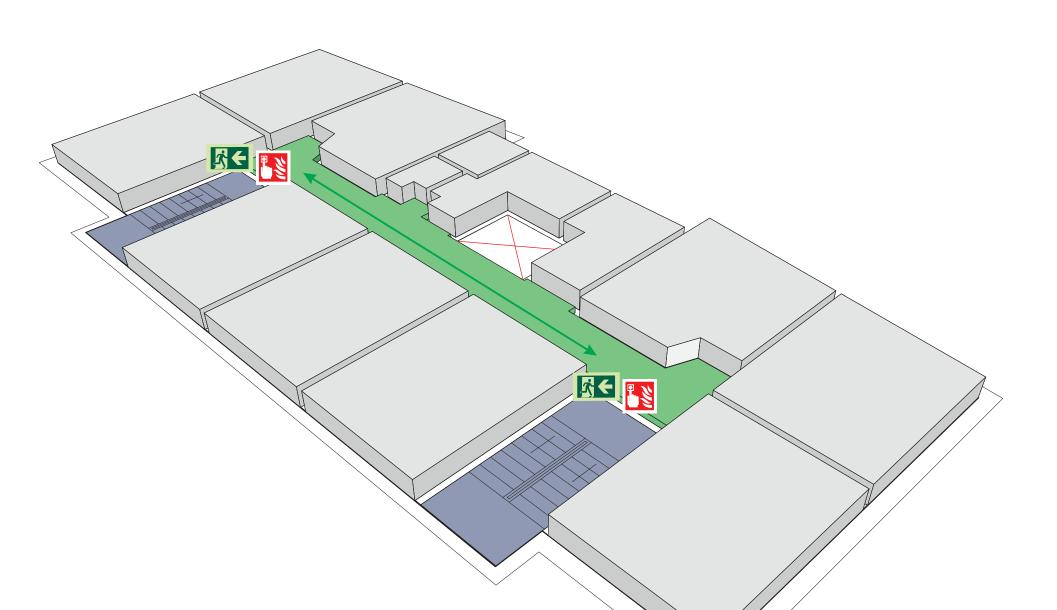


Evac lift



Evac coms





LOUGHBOROUGH UNIVERSITY FIRE INSTRUCTIONS

ANY PERSON DISCOVERING A FIRE



Sound the alarm.
Operate the nearest fire alarm call point.



Telephone Security on the emergency number 0800 526966.



Do not attack fire with extinguisher unless trained to do so.



ON HEARING THE ALARM

Evacuate building and go to assembly point.
Your assembly point is:-

Assembly Point 25



When alarm is given - do not panic, do not run.
Leave the building following the fire emergency exit signs.



Do not re-enter the building unless told to do so by the Fire Marshall, Warden or

ASSEMBLY POINT 25 IS ALLOCATED TO THE BUILDINGS SHOWN IN YELLOW

Whitworth Building Seventh Floor





Fire exit



Wheelchair accessible exit



Fire escape route



Assembly point



Safe refuge

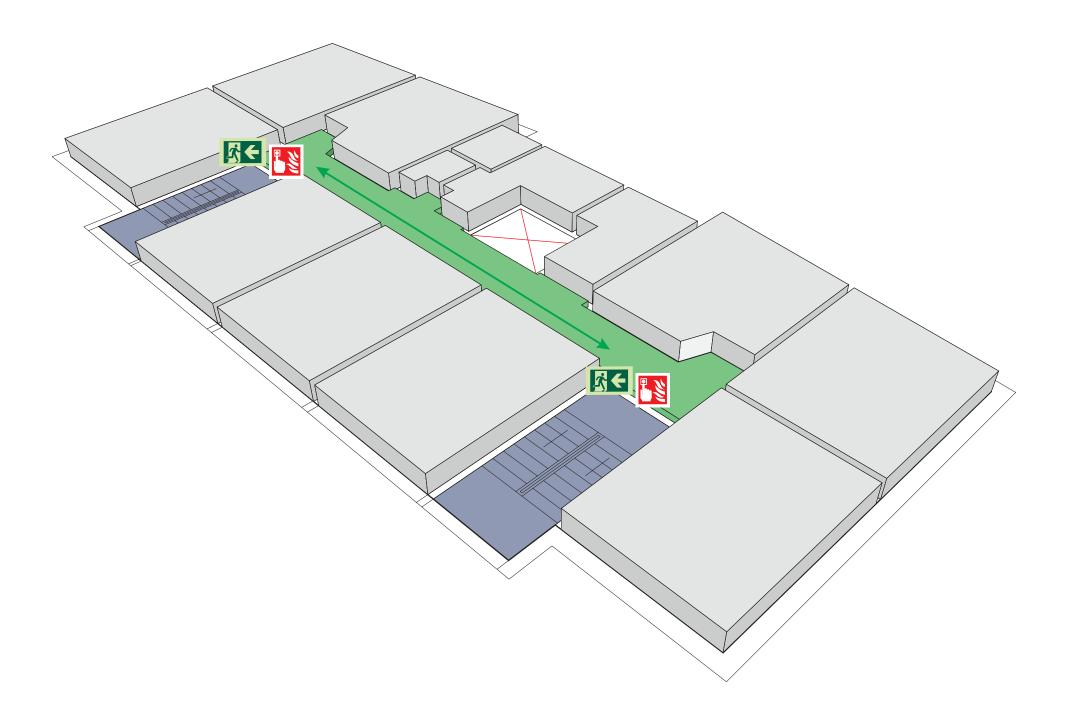


Evac lift



Evac coms





LOUGHBOROUGH UNIVERSITY FIRE INSTRUCTIONS

ANY PERSON DISCOVERING A FIRE



Sound the alarm.
Operate the nearest fire alarm call point.



Telephone Security on the emergency number 0800 526966.



Do not attack fire with extinguisher unless trained to do so.



ON HEARING THE ALARM

Evacuate building and go to assembly point.
Your assembly point is:-

Assembly Point 25



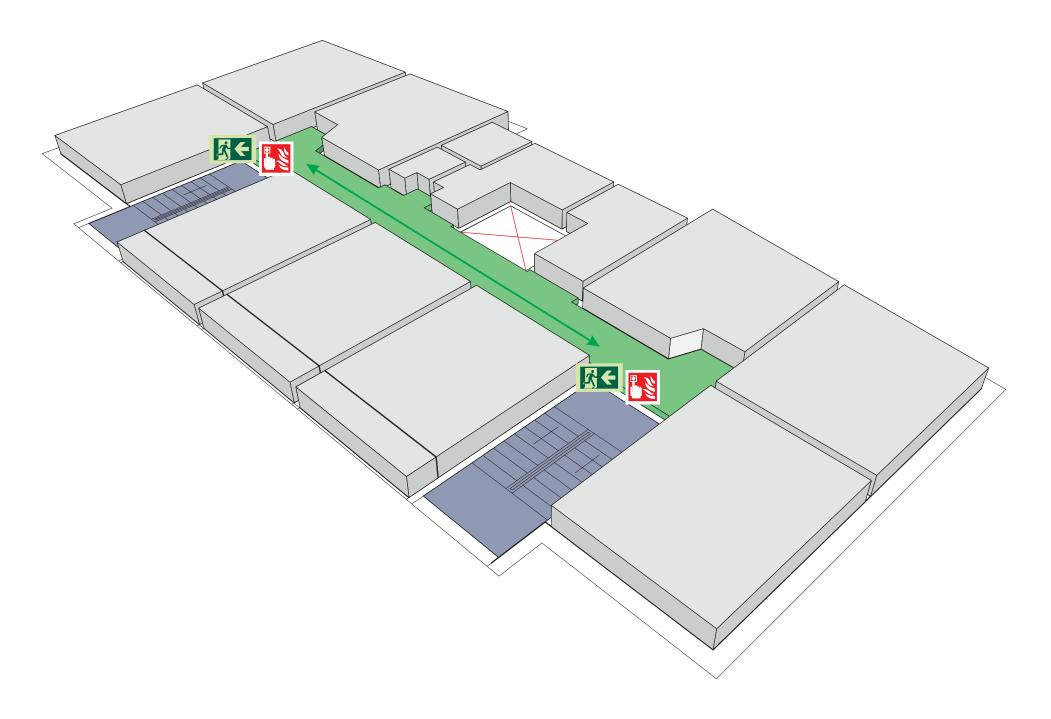
When alarm is given - do not panic, do not run.
Leave the building following the fire emergency exit signs.



Do not re-enter the building unless told to do so by the Fire Marshall, Warden or Fire Service.

ASSEMBLY POINT 25 IS ALLOCATED TO THE BUILDINGS SHOWN IN YELLOW

Whitworth Building Eighth Floor









Fire exit



Wheelchair accessible exit



Fire escape route



Assembly point



Safe refuge



Evac lift



Evac coms



LOUGHBOROUGH UNIVERSITY FIRE INSTRUCTIONS

ANY PERSON DISCOVERING A FIRE



Sound the alarm. Operate the nearest fire alarm call point.



Telephone Security on the emergency number 0800 526966.



Do not attack fire with extinguisher unless trained to do so.



ON HEARING THE ALARM

Evacuate building and go to assembly point. Your assembly point is:-

Assembly Point 25



When alarm is given - do not panic, do Leave the building following the fire emergency exit signs.



Do not re-enter the building unless told to do so by the Fire Marshall, Warden or

ASSEMBLY POINT 25 IS ALLOCATED TO THE BUILDINGS SHOWN IN YELLOW

Whitworth Building





Fire exit



Wheelchair accessible exit



Fire escape route



Assembly point



Safe refuge



Evac lift



Evac coms



